

The effects of soil quality and seed health on potato yields

Steven Dellow, Sarah Sinton, Alex Michel, Farhat Shah, Jen Linton, Richard Falloon, Craig Tregurtha, Esther Meenken, Kate Richards, Nathan Arnold, Frank Liu

Background – Potato "Yield Gap" projects

- » Grower initiated
- » Over the past decade, potato yields have remained static at around 50-60 t/ha, becoming uneconomic to sustain
- » Models predicted potato yields should be up around 90 t/ha!





Common theme

- » Major yield limiting factors include
 - 1. Presence of **soil-borne diseases** reducing underground root and stem health, and

2. Compacted, poorly structured soils restricting root growth and reducing the crop's ability to take up water and nutrients.



Rhizoctonia stem canker





Spongospora diseases

» Spongospora root galls on stems (not often seen) and roots

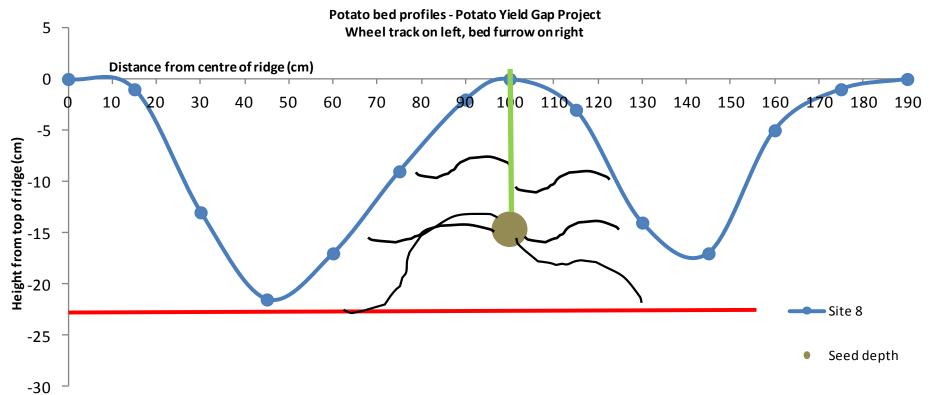






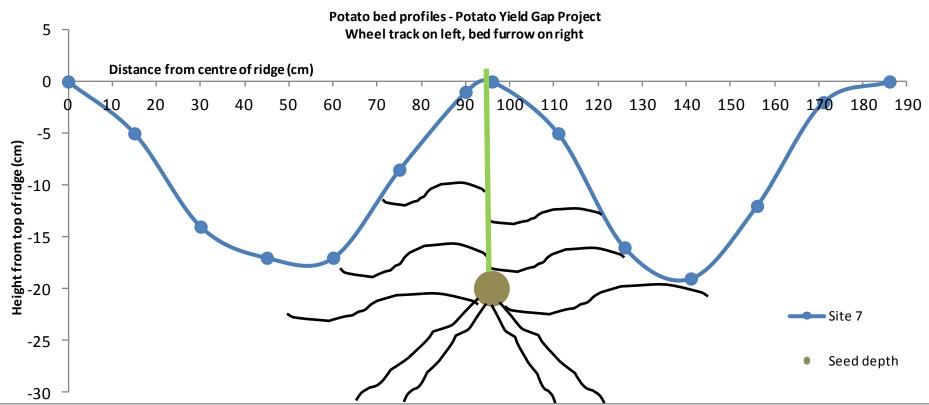


Yield = 57 t/ha

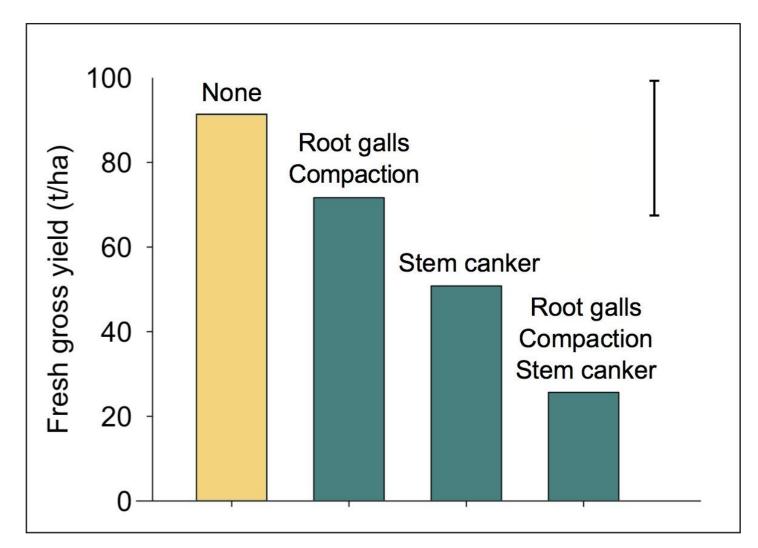




Yield = 86 t/ha



Tuber yield from targeted areas: 2012-13 season





SFF Year 1 – Crop monitoring

» 18 potato crops monitored

- » Three in Pukekohe/Pukekawa
- » Three in Manawatu
- » 12 in Canterbury

» Shadehouse experiment

- » Soil collected from the 18 crops
- » Formalin dipped seed of the same line planted







SFF Year 1 - Summary

» Severities of rhizoctonia and spongospora diseases were less in the treated shadehouse plants than seen in the field

» This suggests that the higher disease levels expressed in the field may have resulted from **infected seed**

 Once again, dense sub-soil layers and cultivation pans are limiting deeper root growth and development



SFF Year 2 - Quantifying the impact of seed health

- » One region Canterbury
- » 15 fields with four crop history types (last 10 years):
 - 1. 'Diseased/Good structure' >5 years grass + 1 potato crop
 - 2. 'Diseased/Poor structure' >5 years non restorative + 1 potato crop
 - 3. 'Clean/Good structure' >5 years grass + NO potatoes
 - 4. 'Clean/Poor structure' >5 years non restorative + NO potatoes
- » One trial in each field (4 plots each):
- » Two cultivars: Russet Burbank, Innovator
- » Two seed treatments
 - 1. 'Clean' seed formalin dipped
 - 2. Untreated seed.





Seedborne disease

Glasshouse:

- Random sample of dipped/undipped seed grown in sterile potting mix in glasshouse (10 replicates)
- » All seed produced diseased plants (root galls, stem canker)
- » Formalin only slightly reduced rhizoctonia severity

Field:

» No measureable formalin effect

Conclusion:

 Formalin dipping (commercial) was ineffective in our study





Effect of paddock history on rhizoctonia

- » Stem canker incidence was affected by crop history (and seed):
 - > 75% chance of disease from a potato-free 10 year rotation
 - $\gg 92\%$ chance from having potatoes previously

- $\sim 70\%$ chance of disease from a 6 9 year cropping history
- » 83% chance from a 7-10 year grass history



Effect of paddock history on spongospora

- » Spongospora root gall and powdery scab disease incidence was affected by crop history (and seed):
 - $\gg 24\%$ chance of disease from a potato-free 10 year rotation
 - » 73% chance from having potatoes previously

- » 3% chance of disease from a 6-9 year potato-free cropping history
- » 46% chance from a 7-10 year grass history



However!

- » There was **no yield reduction** from these increased disease levels resulting from a grass and/or potato history
- » In fact, marketable yield was greater from a grass history:
 - » Grass = 79 t/ha
 - » Cropping = 69 t/ha



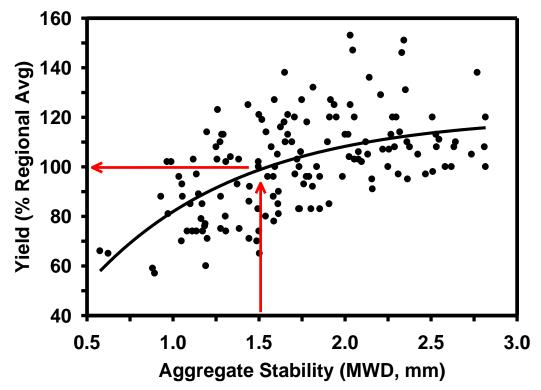
» Soil physical quality...our other main yield-limiting factor



How was soil structure related to yield? Methods

10 year Crop History Score

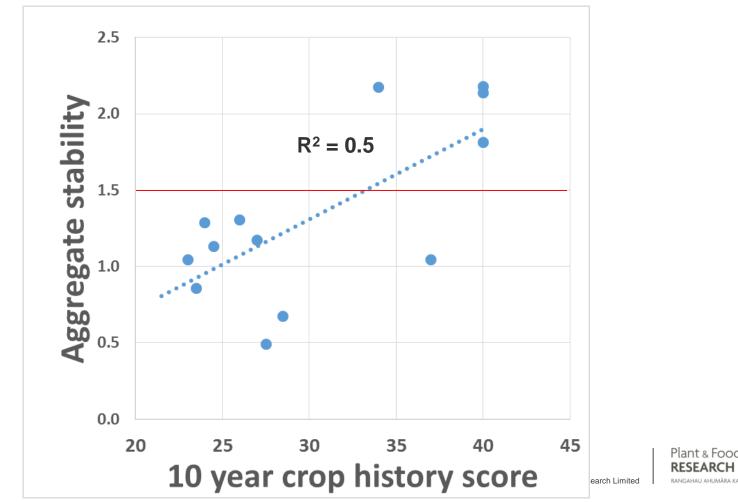
- 0 = fallow
- 1 = e.g. potatoes
- 2 = e.g. peas
- 2.5 = cereals
- 4 = grass





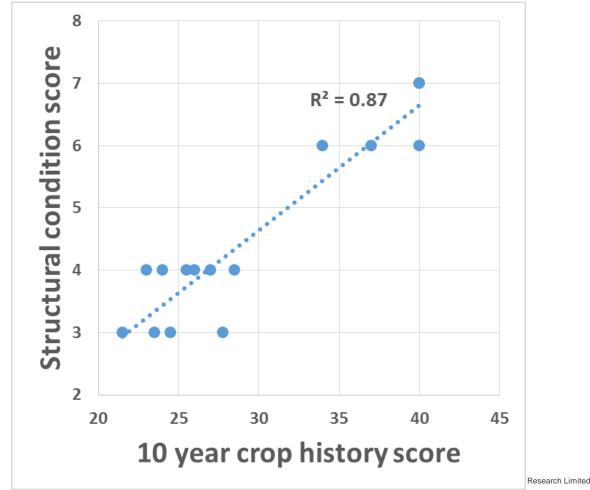
Aggregate stability and crop history

- » A higher Aggregate Stability (AS) = improved **soil resilience**
- » Crop History Score correlated well with AS (higher = more grass)



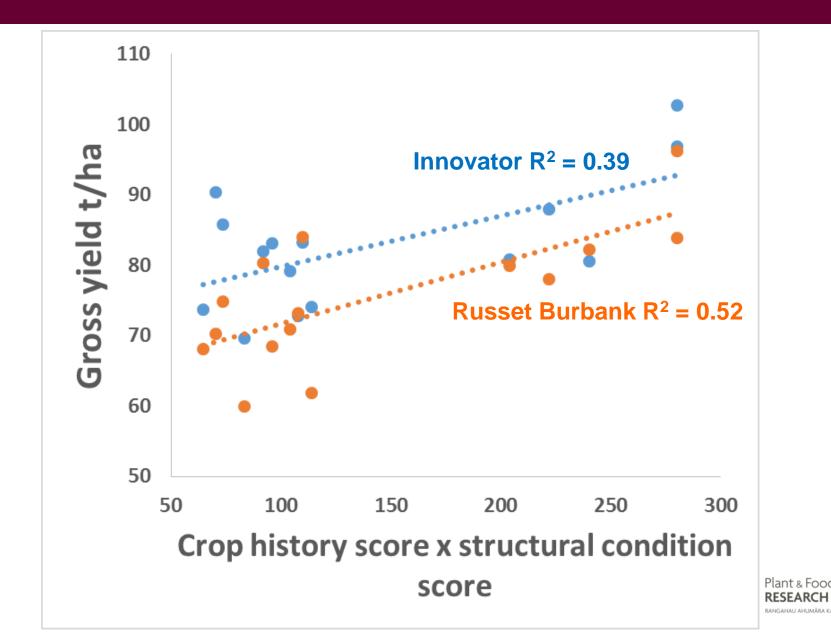
Structural condition score and crop history

- » A higher Structural Condition Score = better root hospitality
- » SCS correlated well with Crop History Score (higher = more grass)






Yield vs our two soil quality measures (P = 0.007)




SFF Year 2 – Can biofumigation control soilborne disease?





SFF Year 2 – Can biofumigation control soilborne disease?





SFF Year 2 – Bio-fumigation trial

- » Sown 30th March 2016
- » Mulched/Incorporated 6th September 2016

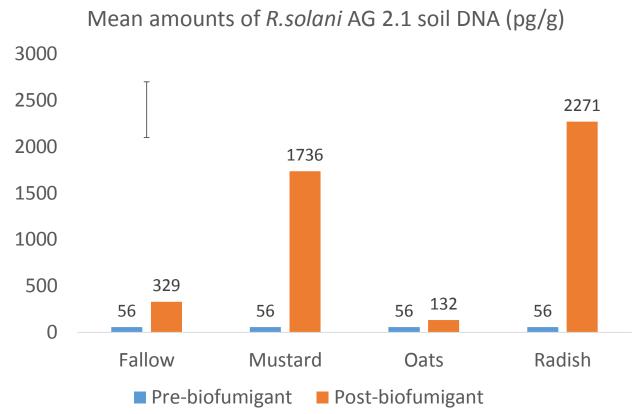
Yield (t DM/ha):
Fallow 0.7
Mustard 3.1
Oats 3.8
Radish 4.7



- » Potatoes planted 19th October 2016
 - » No in-furrow treatment was applied



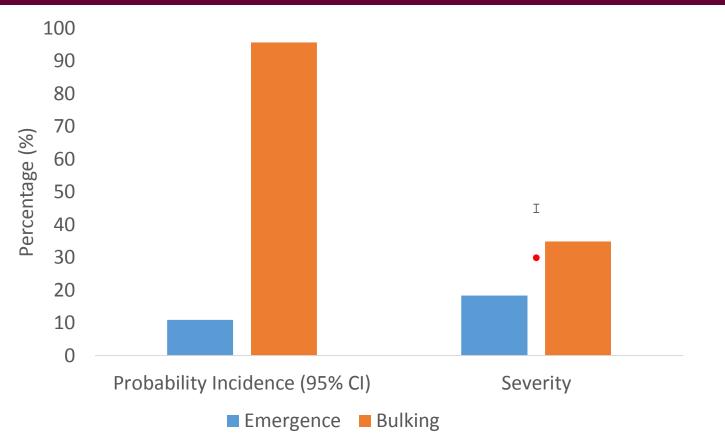
SARDI Predicta Pt



- » Increased levels of *Rhizoctonia solani* observed in mustard and radish treatments
- » DNA amounts in the soil of all other pathogens including Spongospora subterranea did not change



Rhizoctonia incidence and severity



- » High incidence of rhizoctonia stem canker late in the season
- » >30% severity has been shown to reduce overall potato yield



Spongospora subterranea

Crop	Root gall severity (2 = 5-20 galls/plant)	Powdery scab severity (1 = 5%)
Fallow	1.71	0.25
Mustard	1.58	0.30
Oats	1.25	0.17
Radish	1.75	0.20
l.s.d	0.37	0.10

» Root gall and powdery scab severity was lowest in the 'Oat' treatment



No difference in yield was measured

Marketable yield = 74 t/ha



The New Zealand Institute for Plant & Food Research Limited

Summary

» Seed used in the trials was contaminated and must have contributed to disease levels in the field.

» Disease levels in the trials were increased by grass and previous potatoes in the history.

» However, soil physical structure was improved under long-term grass and contributed to increased potato yields.

 » Biofumigation crops were ineffective in controlling soilborne disease in our potato crop.



Thank You!



