

Topics

- SPUD Agronomy
- The role of the Agronomist making a difference
- Brexit challenges facing the UK Potato Industry
- UK potato production the trends, the facts and the problems.
- PCN
- The importance of technology Precision farming for Potatoes SPot Farm
- Soils & Cultivations
- Nutrition/Biostims/Foliar Nutrition
- Seed
- Pesticides
- Storage

Who is SPUD Agronomy?



- John Sarup and Rob Blades
- Yorkshire, Lancashire, Cheshire and the Borders
- 11000 Acres (4400 Ha)
- Processing, Table, Bag Trade (chip shops) and Seed.
- Practical Agronomy advice based on knowledge and experience
- KE (knowledge exchange) & Training


How do we make a difference?

- All we sell is advice
- Independent
- Specialist
- Lots of practical experience
- Analyse research and put it into practical and cost effective ways in which growers can benefit
- Training
- KE



BASIS FACTS and CPD

Need to be a member of the BASIS Professional Register and Fertiliser Advisors certification and Training Scheme in order to advise on the use of pesticides and fertilisers





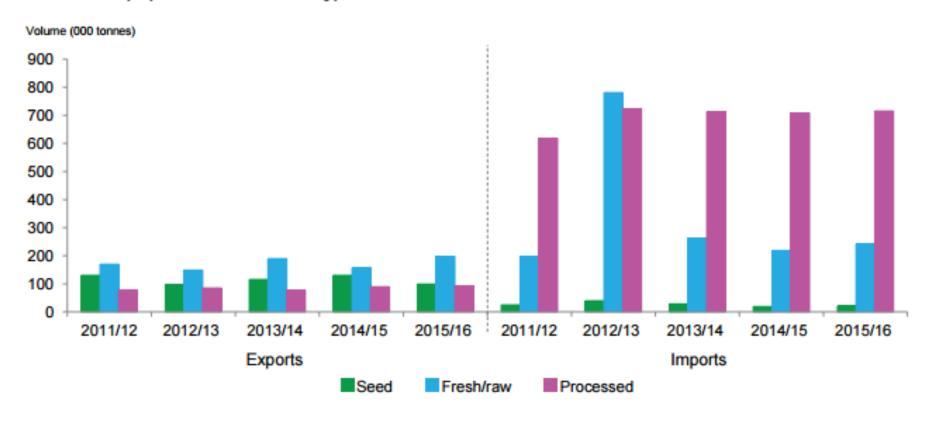
SPUD Agronomy & Consultancy Ltd

BREXIT – an opportunity?

Figure 17: UK exports and imports of potatoes by sector

Source: HMRC (October 2016)

Seasons from 1 July of year shown to 30 June of following year



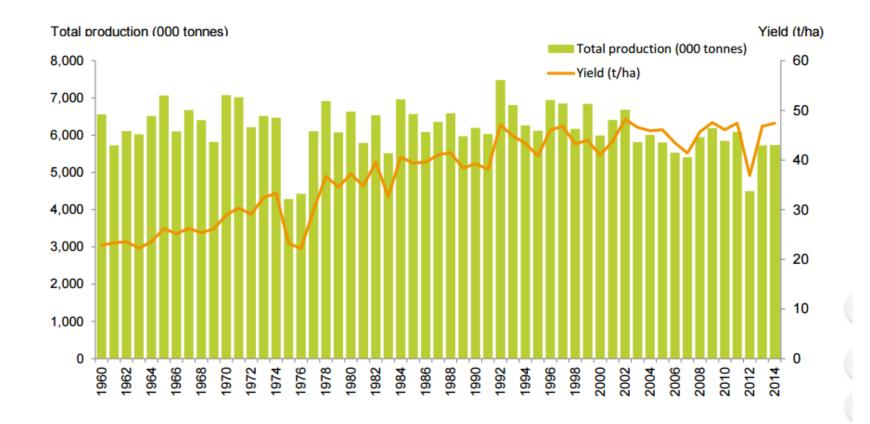
Other challenges facing UK Potato Production

- Succession
- Climate Change
- **GM**
- Loss of pesticide actives
- Land availability

Production

Figure 1: Yield per ha and total production 1960-2014

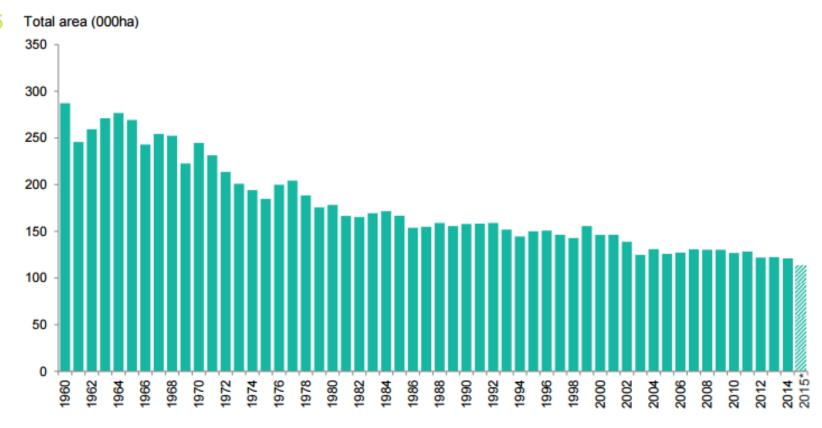
Source: AHDB Potatoes Grower Panel (Crop Data Forms)



Planted Area

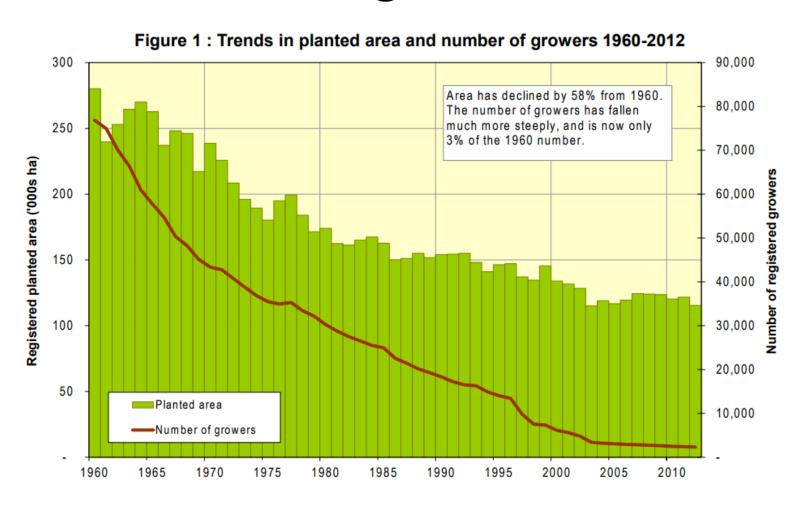
Figure 2: Planted area 1960-2015

Source: AHDB Potatoes Planting Returns *2015 data provisional as at August 2015



SPUD Agronomy & Consultancy Ltd

Decline in number of growers



SPUD Agronomy & Consultancy Ltd

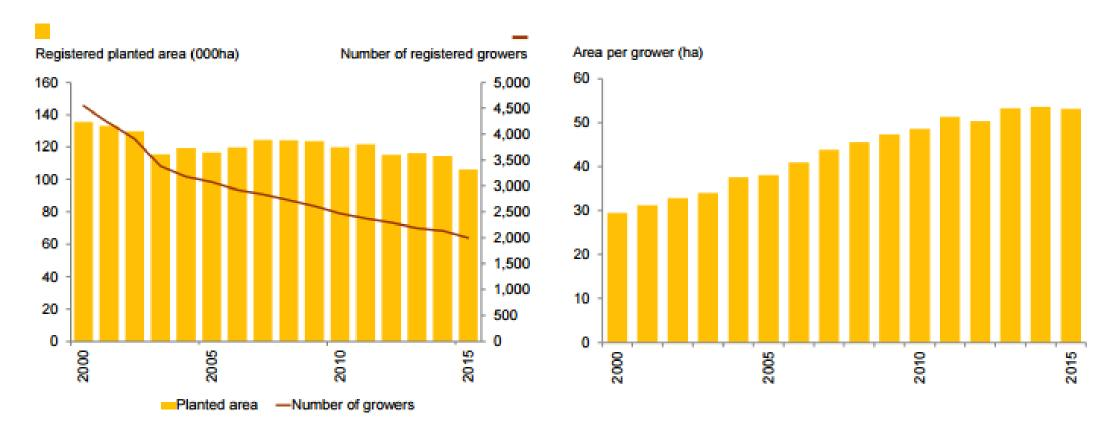
Less Growers – more work!

Figure 3: Planted area and number of growers 2000-2015

Source: AHDB Potatoes Planting Returns

Figure 4: Planted area per grower 2000-2015

Source: AHDB Potatoes Planting Returns



Top 10 varieties grown in UK

Table 3: Top ten varieties by planted area in 2016

Source: AHDB Potatoes Planting Returns

Rank	Variety	2016 ha	Final 2015 v provisional 2016 change in rank		Proportion of GB area (%)	Principal use
1	Maris Piper	17,400	0	•	15	Maincrop multipurpose (mainly chipping but also popular packing and bags)
2	Markies	6,100	0	>	5	Maincrop chipping
3	Maris Peer	5,000	0	•	4	Second early pre-pack (mainly salad or new potato)
4	Melody	3,600	+1	A	3	Maincrop pre-pack
5	Lady Rosetta	3,600	-1	▼	3	Maincrop crisping
6	Estima	3,100	0	>	3	Second early pre-pack
7	Pentland Dell	2,800	+1	A	2	Maincrop chipping
8	Taurus	2,400	+6	A	2	Maincrop crisping
9	Royal	2,400	+6	A	2	Maincrop chipping
10	Marfona	2,400	0	•	2	Second early pre-pack

Further details of the top 50 varieties can be found here

potatoes.ahdb.org.uk/publications/update-potato-plantings-variety-great-britain-2016

The problem with PCN





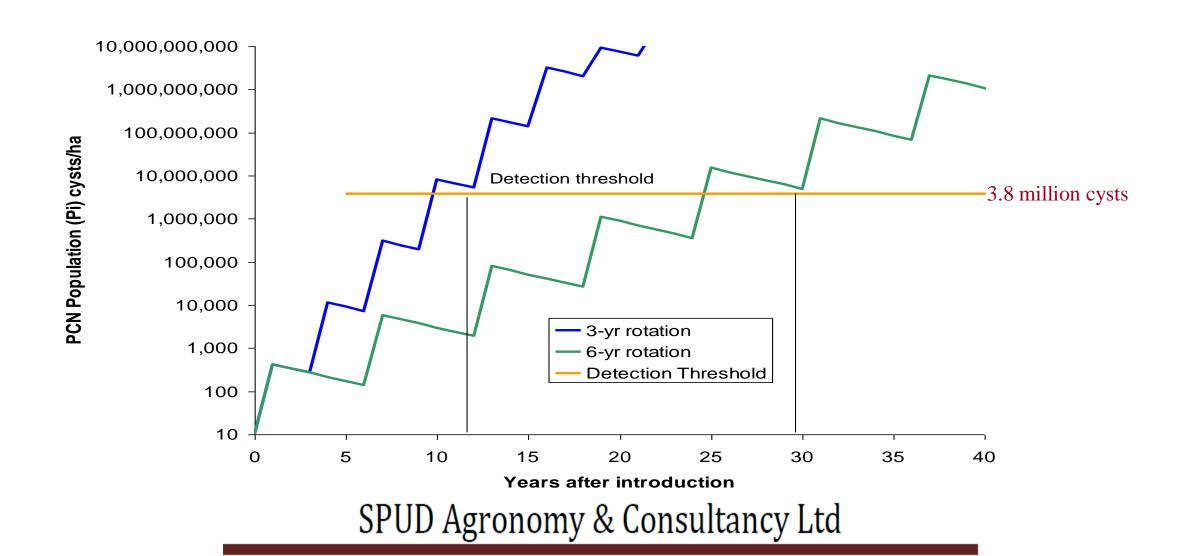
SPUD Agronomy & Consultancy Ltd

PCN

- 2 Species
- Important to know which type
- Important to understand the difference between varietal tolerance and resistance
- Nematicide cost £440/ha
- Severe yield penalties maybe not this year but maybe after the next crop

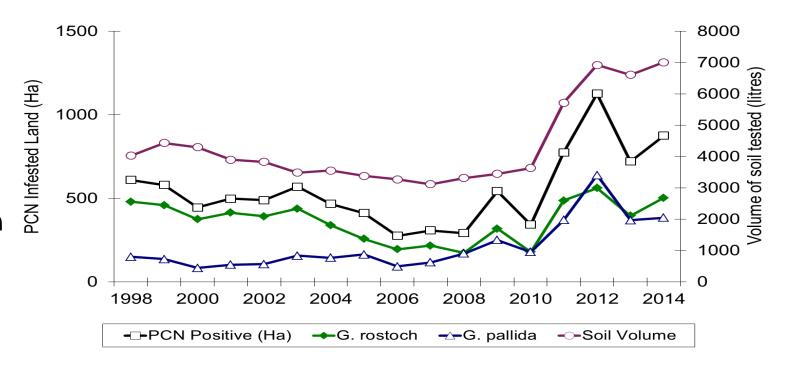


Sustainable Management of PCN in Seed Land



PCN – Are we looking hard enough?


The threshold of detection of PCN is 3.8 million cysts. This means that even if soil tests come back as 'None detected' there could be a relatively high population in the soil



SASA / Jon Pickup

The importance of technology – Does precision farming work for potatoes?





SPUD Agronomy & Consultancy Ltd

Precision Farming in Potatoes



SPUD Agronomy & Consultancy Ltd

Questions

- How can we use precision technology to increase marketable yield in potatoes:
 - PCN control
 - Fertiliser use
 - Water management
 - Manipulating tuber number
 - Soil management

The journey which led us to explore the building blocks of the potato crop:

- Yield plateau
- Escalating costs
- •Increased risk

What techniques have we been using?

- Yield mapping
- Electrical conductivity
- Drones
- Drip irrigation & fertigation

Grimme & Soil Essentials

Soil Essentials

Soil Essentials & G2way Limited

Eden Irrigation

Measurement – we now have the technology to measure exactly what we do.

Lessons learnt & opportunities going forward...

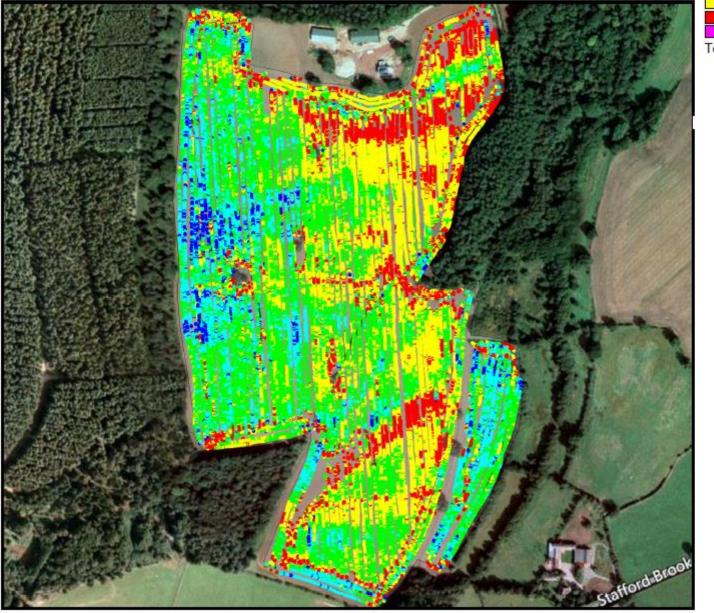
Timeline

2012 - Grimme Tectron harvester with yield mapping



SPUD Agronomy & Consultancy Ltd


Potato Yields 2012







BonthRB - 2012 Potato Yield(tne/acr)



21.958 - 502.571 16.133 - 21.957 13.182 - 16.132 10.881 - 13.181 8.154 - 10.880 3.210 - 8.153 -38.345 - 3.209

> Client: James Daw Farm: Woodhouse Field: BonthRB Crop: 2012 Potato Name: field28-good Date: 15/02/2013 Min: -38.345 Max: 502.571 Avg: 14.946






2013

Huge variation in yields across fields in 2012

Things to put in place to understand this variability:

- Electrical conductivity
- Variable fertiliser rates
- Variable seed spacing
- Zoning of water
- What equipment do we use?

2013AllFields - 2013 Potato Electrical Conductivity (EC)

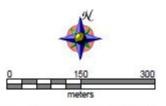


Light

Heavy

Client: James Daw Farm: Woodhouse Field: 2013AllFields Crop: 2013 Potato Name: dawmarch2013b_pts

Date: 22/03/2013 Min: -816.0 ppm Max: 949.0 ppm Avg: 254.4 ppm







Thorpe26 - 2013 Potato: Application TSP



260.00 kg/ha 130.00 kg/ha 0.00 kg/ha

> Client: James Daw Farm: Woodhouse Field: Thorpe26

Crop: 2013 Potato
Name: Thorpe26 -TSP Applicati
Type: Application
Date: 24/04/2013
TSP: 2.854 tonnes Unit Cost: £400.00/t Product Cost: £1,141.60






Thorpe26 - 2013 Potato: Application Potato Spacing





Client: James Daw Farm: Woodhouse


Field: Thorpe26
Crop: 2013 Potato
Name: Thorpe26 - PotatoApplic:
Type: Application
Date: 24/04/2013 Potato Spacing: 0.037 tonnes Unit Cost: £0.54/t Product Cost: £0.02



precision farming solutions




2013 Potato Potato Yield



Above 29.999 ton/ac 25.000 - 29.999 ton/ac 20.000 - 24.999 ton/ac 15.000 - 19.999 ton/ac 10.000 - 14.999 ton/ac 5.000 - 9.999 ton/ac 1.001 - 4.999 ton/ac

Client: < Unassigned Client >

Crop: 2013 Potato Name: field10 good Date: 01/02/2014 Min: 1.001 ton/ac Max: 29.996 ton/ac Avg: 19.211 ton/ac







2014


- Spacing
- Fertiliser
- Zoning for irrigation & fertigation
- CUF depth of work trial
- PCN yield comparison x 2 varieties with Pa resistance
- Drones




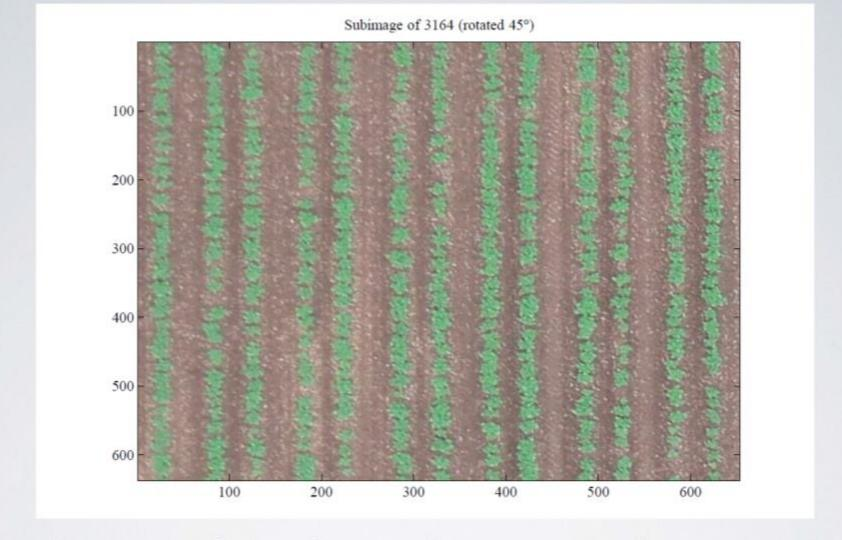
Drones



SPUD Agronomy & Consultancy Ltd

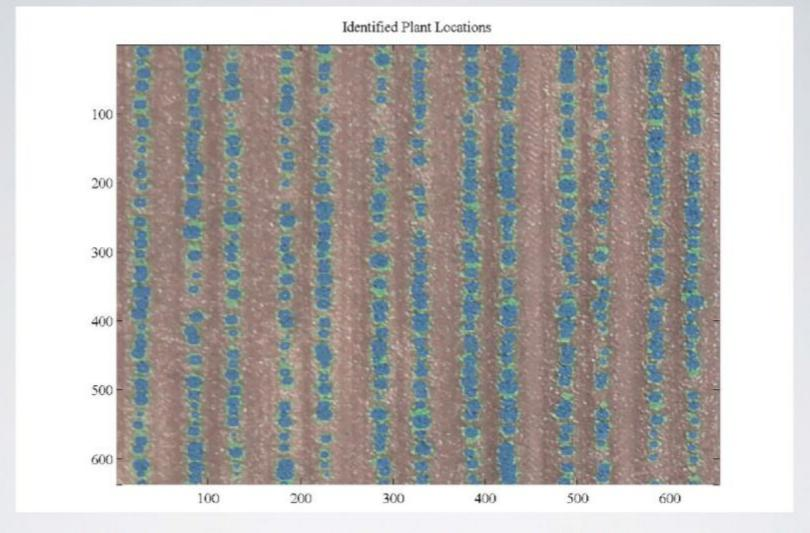






SUBIMAGE USED FOR DEVELOPMENT

Hand Count: 450 Plants



AUTOMATED RESULTS

Automated Count: 450 plants

2015

- AHDB Potatoes Spot Farm trial site
 - Seed spacing
 - Irrigation Scheduling
 - Precision Potatoes using drones
 - Crop variability
 - Water run off
 - In Field Greening
 - Primary and secondary cultivations
 - Soil Management
 - Nutrient Planning

What there is to see

Principles of obtaining seed rates

A look at how best to optimise seed rates for different varieties and the effect tuber size, the chronological age of the seed can have on stem numbers and achieving target yields.

Discussion forum around the principles and best practice of irrigation scheduling

Irrigation applied to the site is being scheduled using the NIAB-CUF Irrigation Model using data collected from local weather stations and the CanopyCheck app. A 'droughted' area will demonstrate the effect of missing irrigation at crucial stages.

Precision in potatoes

A look at the innovations and technology James is implementing from drones and soil scanning to yield mapping.

Crop variability

CUPGRA-sponsored PhD investigating factors affecting crop variability including between- and within-plant variation and effect of varying plant spacing.

Nutrient planning

Comparison of adjustments for manure use and previous cropping and no adjustments See page 6 for more detail.

Soil management

Variable depth bedforming, destoning and bed tilling practices and an exploration of the impacts on yield, work rates and costs.

See page 6 for more detail.

Primary and secondary cultivations comparisons

Including use of a plough and Simba SL See page 6 for more detail.

In-field greening

AHDB Potatoes Fellowship work studying infield greening in relation to planting depth and locations of tubers within the ridge in different varieties.

Preventing run-off

Demonstrations of various tramline and bed profile management tools on sloped ground. Including:

- Richard Lapage Wonder Wheel
- Briggs Tied Ridger
- Aqua Agronomy Creyke 'The Wheel Tracker Roller'

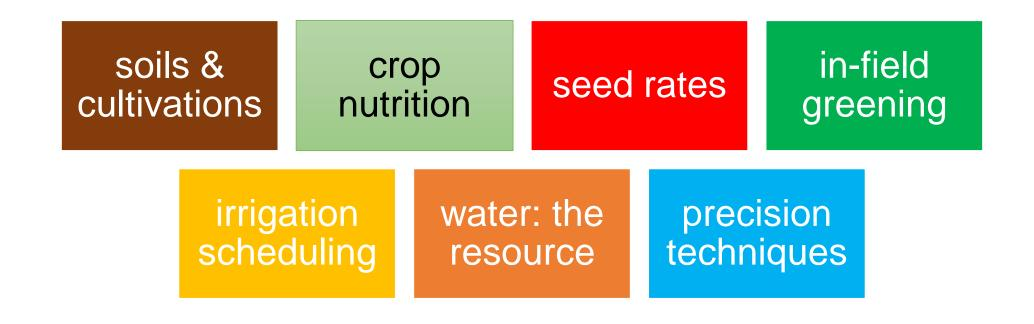
The use of weather stations and soil moisture probes in potato production

A chance to discuss the data type and collection and the possibilities for their use on-farm.

4

5

Strategic Potato Farm



Soils & Cultivations



 What do we want from a seed bed?

- Do machinery operators understand what it is they are trying to achieve?
- Give them the tools and understanding of what is required

Soils & Cultivations

- The role of cover crops
 - What do you want from a cover crop?
 - Green manure
 - Organic matter
 - Control of pests









Managing cultivations and cover crops for improved profitability and environmental benefits in potatoes

Ref: R444

Reporting Period: April 2011 - March 2015

Report Authors: Martyn Silgram and Diana Williams, ADAS Stuart Wale and Roger Griffin-Walker, SRUC

Date report submitted: 19 May 2015 (Updated 31 August 2015)

Report No.:2015/7



The Potato Council is a division of the Agriculture and Horticulture Development Board.

© Agriculture and Horticulture Development Board 2015

https://potatoes.ahdb.org.uk/publications/r444-managing-cultivations-and-cover-crops

Flexibility of primary/secondary cultivations

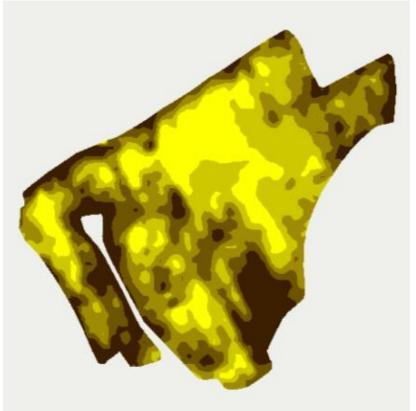
- Can you plough on top?
- Can you use a tine instead of a powered rotary cultivator?
- Do you need to plough at all?





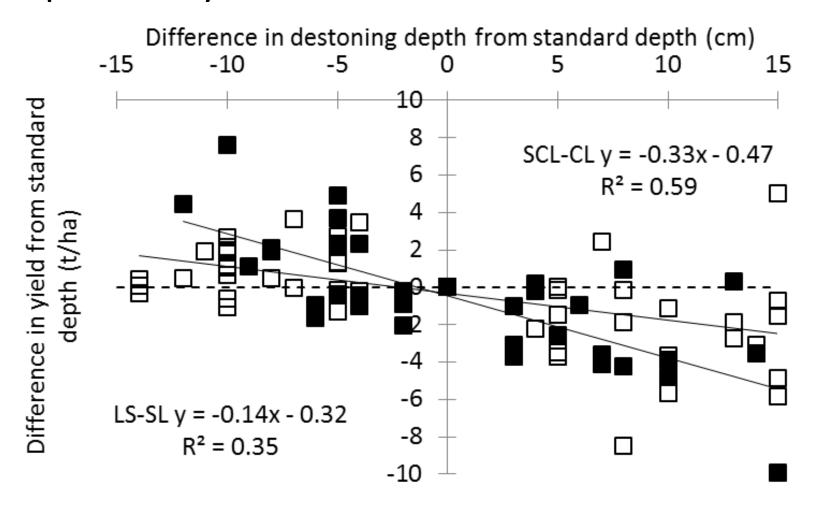
Variable depth cultivations





SPUD Agronomy & Consultancy Ltd

Depth vs yield: all 2011-2013 sites



SPot Farm (comments from James Daw)

Cultivations

Cultivations have been a key area of investigation. Working with NIAB CUF research scientist Mark Stalham, cultivation depths have been significantly reduced, resulting in big fuels savings with no loss of yield.

The work compared various cultivations at standard farm practice (around 45cm from top of ridge to the base) and the best practice depth, which was 6 cm shallower.

Overall, this resulted in a slight yield lift (1%), a 2% increase in tuber length fraction and a 35% saving in fuel + labour costs. This was helped by the removal of the bedtiller operation, which was surplus to requirements at the shallower depth, and a 4% increase in the slowest operation (destoning).

"The key thing is understanding the depth you are working," said Mr Daw. "Hands up. I worked my soils far too deep – I thought the deeper you went the better.

"No it isn't. You are pulling up cold soils, bringing up clods. Shallower is better. Will I go as far as Mark wants me to? No, not quite. I need that little bit of cushion over and above Mark's little bit of cushion.

"But we are saving 25-30% fuel through compared to where we were. That's a massive cost saving. I've fed all this back to my staff. They get it – they understand it."



SPUD Agronomy & Consultancy Ltd



Reducing water run-off





SPUD Agronomy & Consultancy Ltd

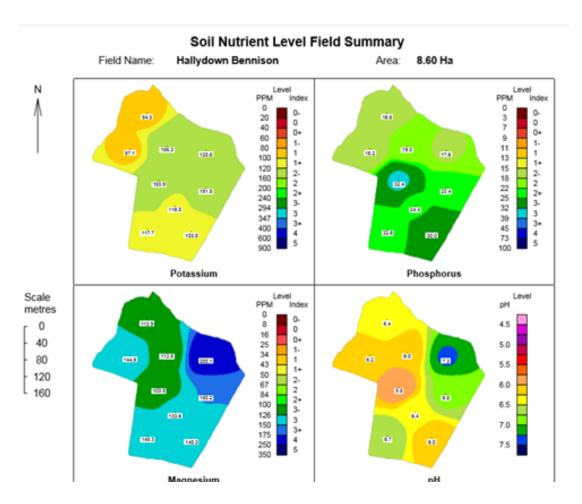


Nutrition

- Is Sulphur important?
 - Assists with efficient utilisation of N and is involved with chlorophyll production, has been shown to influence acrylamide levels
- Should we be looking at more detailed soil analysis?
 - Is what is extracted in the lab all plant available?
- Opportunities for the use of FYM, Compost, Digestate
 - What is available to the plant?
- Foliar feeds and Biostimulants do they have a part to play
 - Lack of good replicated trial data

Using technology to apply nutrients

- 60% of land growing potatoes is rented
- Why apply more than is necessary?
- Fertigation not an option
- Challenges particularly with availability of P



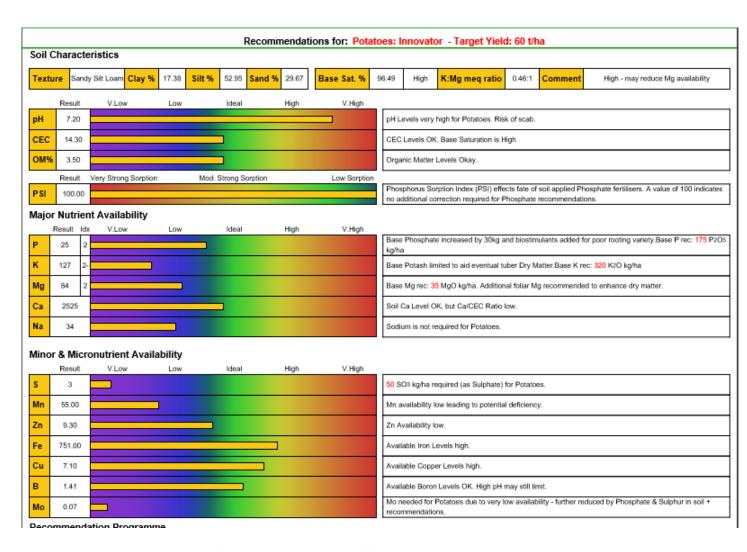
Phosphorus

Why phosphate application as close to planting as possible is vital

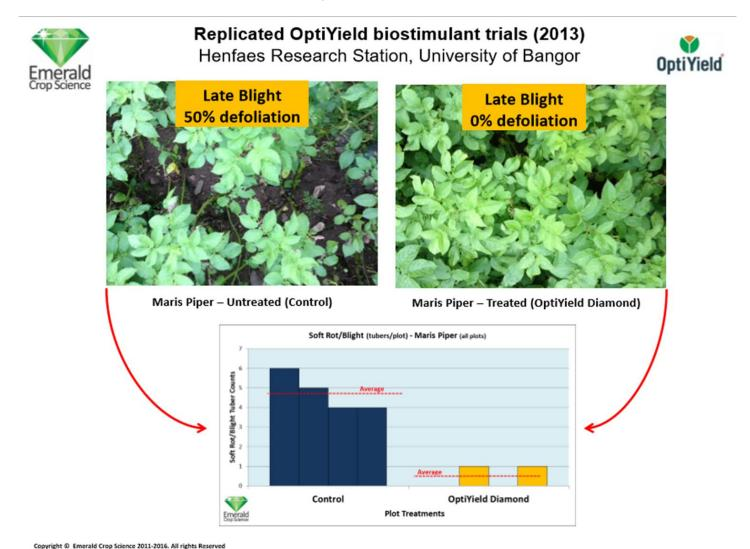
Crop	Root length (in top 20 cm) km root per m ² of topsoil
Winter wheat	24.4
Winter OSR	19.4
Spring barley	8.4
Potato	3.8
Broad bean	1.6

Soil Analysis

- More detail
- Phosphorus sorption
- Texture
- CEC
- OM%



Bio-stimulants and plant health



Foliar Nutrition Trial (courtesy of Intracrop)

Folial Nutrition That in Fotatoe	75								
Location, West Heslerton, North	th Yorkshire								
Crop, Potatoes. Variety, Shelfor	·								
• •									
Yield Data 29.09.15									
Yield Data t/ha by size fraction	P =<0.05								NIP CROP
Treatment Number	26.06.15	17.07.15	06.08.15	19.08.15	<45mm	45-65mm	65-85mm	Total	Marketable
1	Untreated	Untreated	Untreated	Untreated	2.48 a	39.41 c	16.02 a	57.91 b	55.43 b
2	Uplift 3 l/ha	Uplift 3 I/ha	Uplift 3 I/ha	Uplift 3 l/ha	2.91 a	48.53 ab	14.16 a	65.59 a	62.68 a
3	Uplift R100 3 I/ha	Uplift R100 3 l/ha	Uplift R100 3 I/ha	Uplift R100 3 l/ha	2.91 a	49.94 a	13.47 a	66.31 a	63.40 a
				LSD	0.608	5.537	5.803	5.878	5.281
				cv%	24.74	7.62	24.67	5.84	5.49
Percent yield response by size	fraction P = <0.05								
			•			ī		1	
Treatment Number	26.06.15	17.07.15	06.08.15	19.08.15	<45mm	45-65mm	65-85mm	Total	Marketable
1	Untreated	Untreated	Untreated	Untreated	100.00 a	100.00 b	100.00 a	100.00 b	100.00 c
2	Uplift 3 I/ha	Uplift 3 I/ha	Uplift 3 I/ha	Uplift 3 l/ha	120.79 a	125.19 a	91.82 a	113.39 a	113.17 a
3	Uplift R100 3 I/ha	Uplift R100 3 l/ha	Uplift R100 3 I/ha	Uplift R100 3 I/ha	128.33 a	130.61 a	89.60 a	115.18 a	114.87 a
				LSD	47.067	20.296	30.875	10.713	9.996
				cv%	24.67	10.80	20.04	6.15	5.75

 $\label{eq:decomposition} \textbf{Data courtesy and copyright of Intracrop}$

Foliar Nutrition Trial in Potatoes

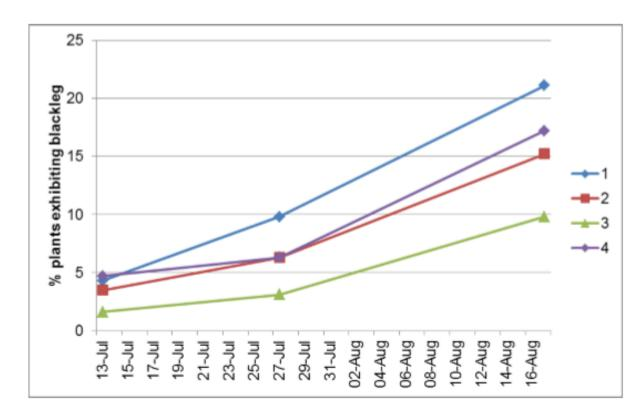
Trials data not for copying or general publication

Uplift R100™ formulation is covered by UK and European patents. Worldwide patents have been applied for

Plant Elicitors

Q. What is an elicitor?

- A. It is a material that enhances host resistance (not a pesticide but an enhancer of plant health and production)
- In this case a protein called Harpin (sold as ProAct) aimed to assist with the control of Blackleg



Treatment 1 is the Untreated control.

Treatment 2 is ProAct seed tuber treatment followed by 3 foliar applications of ProAct.

Treatment 3 is 5 foliar applications of ProAct from 50% emergence.

Treatment 4 is 3 foliar applications of ProAct from 50% emergence.

Seed

- Field and variety selection is crucial
- If new varieties are going to take off the Grower and Agronomist need to be supplied with some basic variety management guidelines
- Seed spacing and nutrition advice at the very least



Management Profile



Innovator

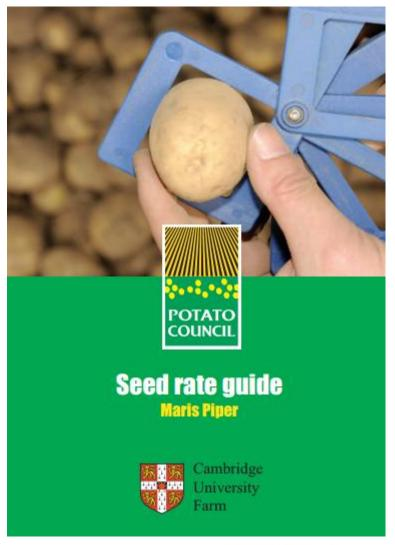
Every effort has been made to ensure that any advice, statement and recommendation made in this publication are correct.

When using crop protection products it is imperative that all labe recommendations are strictly en

Confidential Information for McCain staff and contract potato growers only

bugs I of 4

Seed



Seed rate guide for Maris Piper for specified yield with a target average tuber size of 60mm¹ and a planting date of 15 April

	5	51	-	50		55	1	70
Tuber count /50kg	Plant density (000/ha)	Seed rate (tha)	Plant density (000ha)	Seed rate (t/ha)	Plant density (000/ha)	Seed rate (tha)	Plant density (000/ha)	Seed ra (Vha)
		E	arly seed	d (emerge	d 1 May			
2400	42	0.88	48	1.00	54	1.13	61	1.27
2000	39	0.99	45	1.12	51	1.27	57	1.43
1600	36	1.13	41	1.28	46	1.45	53	1.64
1200	32	1.32	36	1.50	41	1.69	46	1.92
1000	29	1.44	33	1.63	37	1.85	42	2.09
900	27	1.51	31	1.71	35	1.94	39	2.19
800	25	1.58	29	1.80	33	2.04	37	2.30
700	23	1.67	27	1.89	30	2.14	34	2.43
600	21	1.76	24	2.00	27	2.27	31	2.56
500	19	1.86	21	2.12	24	2.40	27	2.71
400	16	1.98	18	2.25	20	2.55	23	2.88
	20 10	Star	ndard se	ed (emer	ged 1 Ju	ne)		
2400	49	1.02	56	1.16	63	1.32	71	1.49
2000	46	1.15	52	1.30	59	1.48	67	1.67
1600	42	1.30	47	1.48	54	1.68	61	1.90
1200	36	1.51	41	1.72	47	1.95	53	2.20
1000	33	1.65	37	1.87	42	2.12	48	2.40
900	31	1.72	35	1.96	40	2.22	45	2.51
800	29	1.80	33	2.05	37	2.32	42	2.63
700	27	1.89	30	2.15	34	2.44	39	2.76
600	24	1.99	27	2.27	31	2.57	35	2.90
500	21	2.11	24	2.39	27	2.71	31	3.07
400	18	2.23	20	2.54	23	2.87	26	3.25
		Li	te seed	(emerged	15 July			
2400	64	1.34	73	1.52	83	1.72	94	1.95
2000	60	1.49	68	1.69	77	1.92	87	2.17
1600	54	1.68	61	1.91	69	2.16	78	2.45
1200	46	1.92	53	2.19	59	2.48	67	2.80
1000	42	2.08	47	2.36	53	2.67	60	3.02
900	39	2.16	44	2.46	50	2.78	57	3.15
800	36	2.25	41	2.56	46	2.90	52	3.28
700	33	2.35	37	2.67	42	3.03	48	3.43
600	30	2.46	34	2.80	38	3.17	43	3.59
500	26	2.58	29	2.94	33	3.33	38	3.76
400	22	271	25	3.09	28	3.50	32	3.95

However, below the in the peaks will the previous proportion or just. Assuming a confidence of variation of CLIE, a. 16th of just is 60-different where the average future may be in 60-ms, Visited and the test of taken plant has readwilded justice as inclumate also justice the justice in a state of 60-ms, c. 6ms of just may be expected to be botton officers; without justice, and will have prepared upon officers where in the confirm can be amended for average future size will be greatly, increasing to officers justice and the greatly provided in the confirmation to average future size will be greatly, increasing to officers yet and the greatly according to officer as a justice.

relitive yields wideful are expected, used rates shown in the column can be used but the average tuber size will be greater, increasing to litimer at a yield of Plaths. The proportion of yield in the 60-bitson goals may be c. 60% where the tuber size average a litimer, but a significant proportion of buters may believe. For me advanct are are these five in your hand.

SPUD Agronomy & Consultancy Ltd


Seed





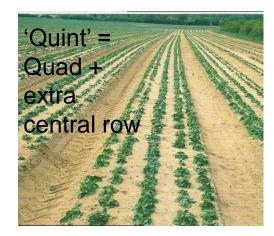
SPUD Agronomy & Consultancy Ltd

Could this improve crop variability?





'Quad'
closely=spaced
pairs on diamond
pattern



Theory: Bed vs 2-Row

Squarer planting i.e. narrow row spacing

- More even use of resources
- Increased number of tubers
- More suitable for
 - Salads
 - Seed
 - Varieties with few tubers/stem or few stems

Difficult to measure differences in practice

Seed treatments

- What's available currently
 - Imazalil (Gavel)
 - Pencycuron (Monceren DS)
 - Flutolanil (RhiNo FS / RhiNo DS)
 - Fludioxonil (Maxim)



SPUD Agronomy & Consultancy Ltd

Soil Treatments

Azoxystrobin (Amistar)

Consortium Z (bacillus)

Fluopyram (SDHI for FLN/PCN)

 Fluxapyyroxad (BAS700/Sercadis)





Pesticides

- Loss of actives a real issue
 - Storite Super
 - Linuron
 - Methiocarb
- Potential loss of actives even more worrying
 - Glyphosate
 - Diquat
- Product label changes
 - Buffer zones
 - Number of applications

Pesticides

- Will Brexit mean that UK will have access to products available in other parts of the world?
 - Seed and in-furrow treatments [Emesto Prime (penflufen)]
 - Powdery scab control [Nebijin (flusulfamide)]
- On the plus side there are some new products slowly edging their way towards market
 - Blight product from DowDupont for 2018 (ZORVEC)
 - Aphicide from DowDupont for 2018 (ISOCLAST ACTIVE)
 - Nematicide from Bayer for 2018 (VELUM)
 - Sprout suppressant from BASF ? (DMN)

Harvesting



SPUD Agronomy & Consultancy Ltd

I don't know about what to cook it in but how are you going to store it?



SPUD Agronomy & Consultancy Ltd

Time for ware growers to invest in dedicated seed storage?






SPUD Agronomy & Consultancy Ltd

Storage






SPUD Agronomy & Consultancy Ltd

Storage





SPUD Agronomy & Consultancy Ltd

