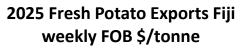
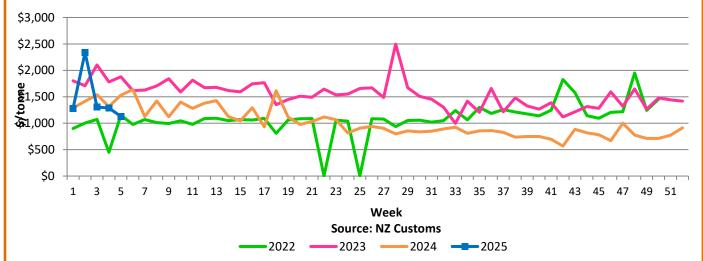
Fresh Potato Export Summary Week 5: 27/01/2025 – 2/02/2025

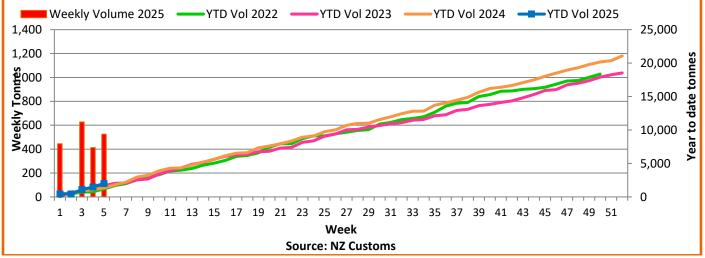


	2025 YTD		This Week		
Destination	Volume (tonnes)	FOB Value (\$)	Volume (tonnes)	FOB Value (\$)	\$/tonne ¹
Fiji	2,010	\$2,515,734	525	\$592,508	\$1,129
Cook Islands	38	\$40,421	26	\$26,928	\$1,050
French Polynesia	172	\$181,215	72	\$72,180	\$1,006
Tonga	41	\$37,067	34	\$30,242	\$889
Kiribati	19	\$32,559	-	-	-
Samoa	135	\$128,355	24	\$21,588	\$888
Vanuatu	8	\$8,498	-	-	-
Other	8	\$11,693	1	\$1,707	\$1,274
TOTAL	2,431	\$2,955,542	682	\$745,153	\$1,093









¹ The weekly FOB\$/tonne figure is a derived value obtained by dividing the FOB value by the volume. It does not represent the farm gate price or export price. FOB value is the value submitted to NZ Customs by exporters and is the declared value of the consignment at the point of export. Weekly figures are not recorded if the volume for the country is less than half a tonne.